


RCSD SCHOOL RECONFIGURATION

○NERCSD **③**

Dr. Carmine Peluso





SCHOOL RECONFIGURATION

- Grade Configuration: PK-6, 7-8, 9-12
- Demographics/Enrollment Decline
- FMP Planning: Building Structures and Conditions
- School Accountability Status
- Program Offerings
- Long-Range Financial Plan
- State Monitor Plan Recommendation





GRADE CONFIGURATION

Policy 4100 amended August 2022 - Resolution 2022-23:79

- PK-6 (Elementary Schools)
- 7-8 (Middle Schools)
- 9-12 (High Schools)





BETTER OPPORTUNITY

- High-Quality Instruction
- High-Quality Facilities
- Extracurricular
- Families & Students

ALLOWS US TO

- Maximize our resources
- Keep our grade 7-8 buildings at approximately 600
- Keep our grade 9-12 buildings at approximately 1000 students
- No shared campuses (removal of upper/lower schools)





DEMOGRAPHICS

€NERCSD**®**

LIVE BIRTH IN ROCHESTER											
YEAR	2007	2008	2009	2010	2011	2012	2013	2014	2015	2016	2017
	3,562	3,417	3,485	3,335	3,312	3,269	3,322	3,239	3,066	2,842	3,022
% of kinders based on Live Birth	73%	72%	71%	67%	65%	59%	58%	56%	44%	57%	48%
BEDS K Enrollment											
2012-13	2609										
2013-14		2452									
2014-15			2460								
2015-16				2245							
2016-17					2153						
2017-18						1918					
2018-19							1937				
2019-20								1826			
2020-21									1350		
2021-22										1612	
2022-23											1445






AGPR PROJECTION SUMMARY

Grade Level	2023-24 Projection w/ 3yr Avg Prog Rate	2024-25 Projection w/ 3yr Avg Prog Rate	2025-26 Projection w/ 3yr Avg Prog Rate	2026-27 Projection w/ 3yr Avg Prog Rate	2027-28 Projection w/ 3yr Avg Prog Rate	2028-29 Projection w/ 3yr Avg Prog Rate	2029-30 Projection w/ 3yr Avg Prog Rate	2030-31 Projection w/ 3yr Avg Prog Rate	2031-32 Projection w/ 3yr Avg Prog Rate	2032-33 Projection w/ 3yr Avg Prog Rate
K	1,351	1,409	1,348	1,352	1,341	1,337	1,340	1,339	1,339	1,339
1	1,461	1,363	1,370	1,386	1,357	1,343	1,352	1,347	1,347	1,349
2	1,470	1,399	1,333	1,345	1,347	1,326	1,312	1,319	1,315	1,315
3	1,323	1,380	1,229	1,263	1,239	1,233	1,231	1,209	1,216	1,215
4	1,500	1,243	1,244	1,244	1,198	1,180	1,197	1,178	1,161	1,171
5	1,489	1,380	1,201	1,201	1,180	1,150	1,130	1,143	1,128	1,111
6	1,418	1,399	1,078	1,078	1,049	1,000	1,004	977	985	977
7	1,509	1,316	1,206	1,206	1,032	1,016	1,015	983	964	979
8	1,474	1,412	1,216	1,216	1,150	992	991	977	950	933
9	2,262	2,024	1,681	1,681	1,597	1,484	1,319	1,299	1,279	1,251
10	1,739	1,598	1,350	1,350	1,211	1,160	1,114	965	956	946
11	1,335	1,274	1,035	1,035	963	855	846	798	692	689
12	1,259	1,242	1,100	1,100	978	915	844	812	770	672
Total K-12	19,590	18,439	16,391	16,457	15,642	14,991	14,695	14,346	14,102	13,947

This projection is based on statistical analysis only. Starting with the 20-21 school year, only PowerSchool enrollment data and future projections are used in this analysis as BEDS day data is not yet available. Live Birth Rate data is only available until 2019; therefore, starting in 2020, the average of 2,900 births was used.





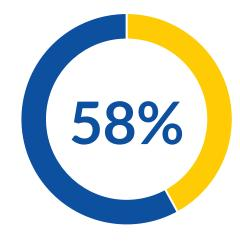


OPERATING CAPACITY

37,483

CURRENT ENROLLMENT

21,711





- 1 Jin d

piece of cardboard in half. He then natches this story?



I the matching fraction strip







BUILDING STRUCTURES & CONDITIONS

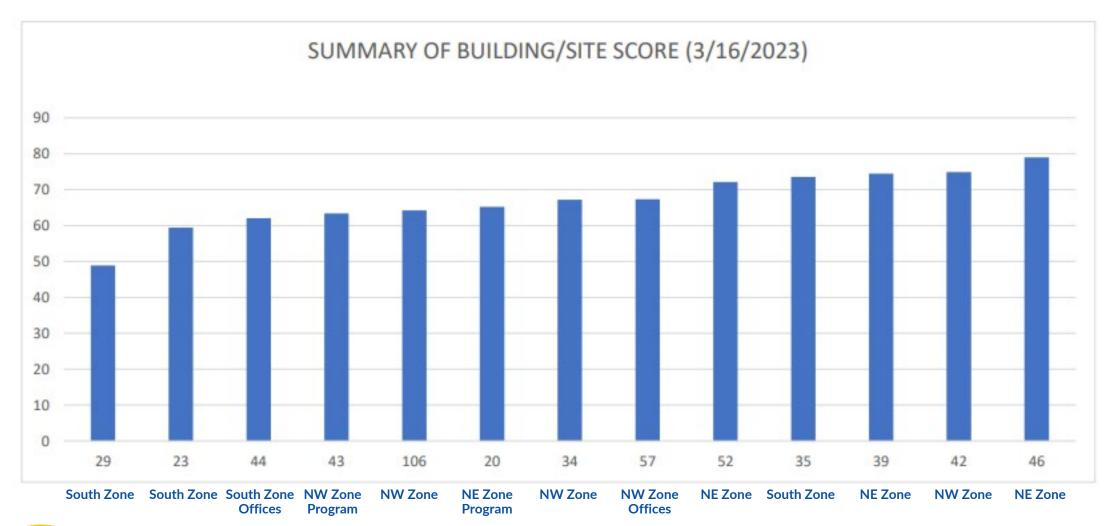






BUILDING CONDITIONS – CRITERIA

- Facilities condition
- Site adequacy
- Mechanical/Electrical
- Internal environment
- Vehicular/Pedestrian traffic
- Technology
- Aesthetic value/Historic preservation
- Critical repair pending
- Operating cost









ACCOUNTABILITY

School	Zone	Accountability Status
School 29	South	CSI
School 23	South	LSI (Good Standing)
School 44	South	Offices
School 43	Northwest	Program (All City)
School 106 (RISE)	Northwest	CSI
School 20	Northeast	Program (NorthStar)
School 34	Northwest	CSI
School 57	Northwest	Offices
School 52	Northeast	TSI
School 35	South	CSI
School 39	Northeast	CSI
School 42	Northwest	CSI
School 46	Northeast	LSI (Good Standing)





SCHOOL CHOICE

Current 2023-2024 number of students who have ranked the following schools as their 1st choice:

School	Zone	# of 1 st Choice Requests		
School 29	South	7		
School 23	South	63		
School 106 (RISE)	Northwest	22		
School 34	Northwest	20		
School 52	Northeast	48		
School 35	South	16		
School 39	Northeast	12		
School 42	Northwest	33		
School 46	Northeast	55		





CITY OF ROCHESTER DEVELOPMENT INFORMATION

• Business Development:

None

- Housing Development:
 - Northwest: St. Bernard's Apartment: Rehabilitation of 147 senior apartments, construction of 13 new apartments.
 - <u>South</u>: Zion Hill Senior Apartments, 45 units for 55+
- Public Development:
 - Northwest: Possible RPD/NSC Section Office





LONG-RANGE IMPLICATIONS

Will help address the:

- Overall footprint and capacity of the District
- Number of vacancies and non-certificated staff
- Culmination of the previously owed State Foundation Aid dollars
- Elimination of Federal Stimulus funds
- Increases in staffing and operational costs year-over-year





TERMINOLOGY

School Closure

NYS registered school with BEDS code is terminated





RECOMMENDATION – SCHOOL CLOSURES

Elementary Schools

- School 2 South Zone
- School 10 South Zone
- School 29 South Zone
- School 39 NE Zone
- School 106 NW Zone
- Wilson Foundation Citywide

Middle Schools

- School 3 South Zone
- Franklin Lower NE Zone
- Monroe Lower South Zone

High School

- Franklin Upper NE Zone
- NE College Prep





TERMINOLOGY

Building Closure

Brick and mortar building is no longer needed by the district and is returned to the city





RECOMMENDATION - BUILDING CLOSURES

- School 20**
- School 29**
- School 39*
- School 44**
- School 106*





RECONFIGURATION IMPACT

Elementary Schools - (Citywide - PK-6)

- School 25 will move into 190 Reynolds Street
- School 53 will move into Dr. Walter Cooper Campus

Middle Schools (7-8)

- New middle school at 200 Genesee Street
- Charlotte Campus
- Northwest
- East EPO
- Freddie Thomas Campus
- Jefferson Campus

High School (9-12)

- Rochester Early College High School will move into Dr. Alice Holloway-Young Campus
- New high school at the Franklin Campus



SCHOOLS BY GRADE CONFIGURATION

ELEMENTARY SCHOOLS

South		North	neast	North	west	City	wide
4 16	12 19 35	8		5 \$\frac{17}{17} 42	7 \$\\\\\\\\\\\\\\\\\\\\\\\\\\\\\\\\\\\\	15 53	25 58
ROCHESTER						School 25 School 53	moves to 190 Reynolds Street moves to Dr. Walter Cooper Co



MIDDLE SCHOOLS

Northeast Northwest Citywide South









Campus







Street Campus

Northwest Douglass Campus

Freddie

East Lower

Jefferson Campus

World of Inquiry







HIGH SCHOOLS





















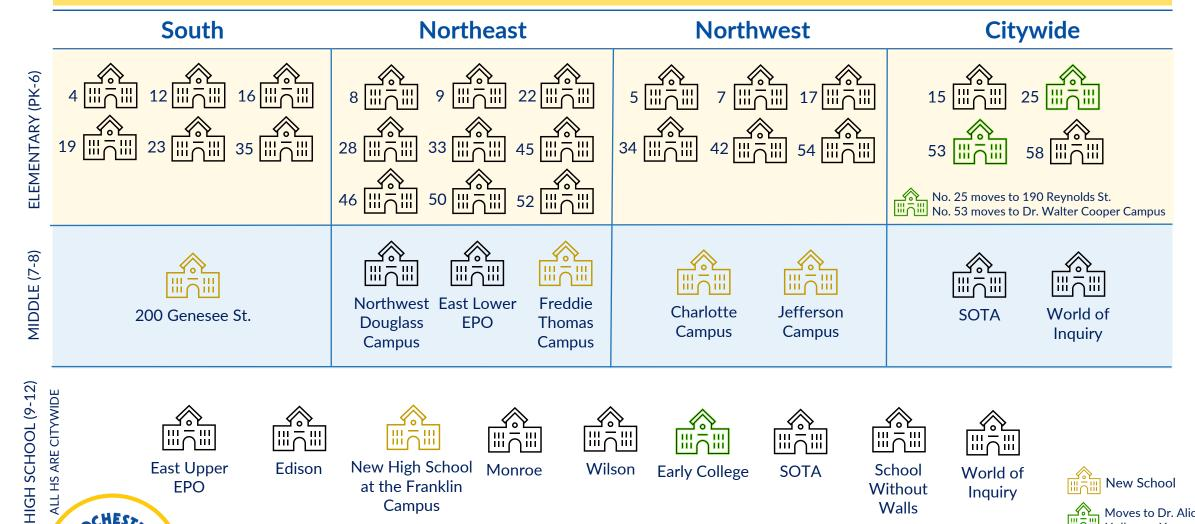




Moves to Dr. Alice Holloway-Young Campus



RCSD SCHOOLS BY ZONE BEGINNING FALL 2024



ALL HS ARE CITYWIDE







Campus





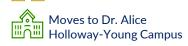












()NERCSD®







STUDENT TRANSITIONS

- Students in K-5 remain in their schools if not closing
- 7th graders in Northwest, East Lower, SOTA, & WOIS remain
- All other 7th graders will attend a 7-8 school in their zone
- Students in closing schools (2, 3, 10, 29, 39, 106, WFA, Franklin Upper, NE College Prep) will participate in a special lottery
- Students with multiple disabilities (GEM) will move to school #45
- NorthSTAR Program students will move to the Franklin Campus





NEXT STEPS

- Communication to Families and Staff of Affected Schools Robocalls/emails/text
- School Community Conversation Meetings
- Transitional Support for School Students, Community, and Staff
- Information on RCSDK12.org
- Board votes on October 19th



RCSD SCHOOL RECONFIGURATION

€NERCSD

Dr. Carmine Peluso